## 800 SERIES

ARTICULATING BOOM LIFTS



#### **Performance**

. criormanice			
Platform Height	80 ft	24.38 m	
Horizontal Outreach			
800A	53 ft	16.15 m	
800AJ	51 ft 10 in.	15.8 m	
Up and Over Height	32 ft 1 in.	9.78 m	
Swing	360 Degrees Continuous		
Platform, Side Entry	36 x 96 in.	0.91 x 2.44 m	
Platform Capacity-Restricted			
800A only	1000 lb*	454 kg	
Platform Capacity-Unrestricted	500 lb	227 kg	
Platform Rotator	180 Degrees Hydraulic		
Jib Length			
800AJ	6 ft	1.83 m	
Jib Range of Articulation			
800AJ	130 Degrees (+70, -60)		
Weight**	34,300 lb	15,558 kg	
Max. Ground Bearing Pressure	76 psi	5.3 kg/cm <sup>2</sup>	
Drive Speed 2WD or 4WD	3.0 mph	4.8 km/h	
Gradeability			
2WD	30%		
4WD	45%		
Turning Radius (Inside)			
2WS	12 ft	3.66 m	
4WS	7 ft	2.13 m	
Turning Radius (Outside)	6:		
2WS	22 ft 6 in.	6.86 m	
4WS	14 ft 6 in.	4.42 m	

#### **Standard Specifications**

#### **Power Source**

Dual Fuel Engine		
GM Vortec 3000 MPFI	82 hp	61 kW
Diesel Engine		
Deutz TD2.9L4 Tier 4 Final	67 hp	50 kW
Fuel Tank Capacity	39 gal.	147.6 L

#### **Hydraulic System**


<ul> <li>Capacity</li> </ul>	40 gal.	151.4 L
Auxiliary Power	12V DC	

### **Tires**

• Standard 15-625 Wide Lug Tread Optional 18 x 19.5 Foam-Filled Tires

#### **Standard Features**

- Articulating Jib (800AJ only)
- Dual Rated Capacities (800A only)
- · Oscillating Axle
- 180 Degree Hydraulic Platform Rotator
- 110V-AC Receptacle in the Platform
- 5 Degree Tilt Alarm/Indicator Light
- · Swing-Out Engine Tray
- 12V-DC Auxiliary Power
- Hourmeter
- Control ADE® System
- Proportional Controls
- · Gull-Wing Hoods



- · Hydrostatic Drive
- · Platform Console Machine Status Light Panel<sup>1</sup>
- Lifting/Tie Down Lugs
- · Engine Distress Warning
- Rim Protector Lug Tread Tires
- Engine Distress Shutdown Selectable via Analyzer
- All Motion Alarm
- SkyPower® Package 7500 Watt Generator, power cable to platform, 1/2 in. Air Line to Platform

1. Provides indicator lights at platform control console for system distress, 5 degree tilt light, and foot switch

#### **Accessories & Options**

- Platform: 36 x 72 in. (0.91 x 1.83 m)
- · Operator Tool Trav
- Fall Arrest Platform, Rear Entry2: 30 x 72 in. (0.76 x 1.83 m)
- · Mesh to Top Rail Bolt-on Aluminum 6 ft/8 ft
- Inward Self-Closing Swinging Gate
- Soft Touch System: 6 ft/8 ft
- 43.5 lb (19.7 kg) Propane Tank
- Cold Weather Start Kit (GM)<sup>3</sup>
- Cold Weather Start Kit (Deutz)3

- Hostile Environment Kit4
- Light Package<sup>5</sup>
- Platform Worklights
- Flashing Amber Beacon
- Arctic Package<sup>6</sup>
- SkyAir®
- SkyWelder<sup>®</sup>
- Pipe Rack®
- SkyGlazier®
- SkyCutter\* and SkyAir\* Package
- SkyWelder\*/SkyCutter\*/SkyAir\* Combination

- Foam-filled tires required.
   Includes engine block heater (GM) or glow plugs (Deutz), battery heater, oil tank heater.
   Includes console cover, boom wipers and cylinder bellows.
   Includes head and tail lights, and platform worklights.
   Includes arctic hydraulic hoses (drive and steer only) and main boom cable, arctic hydraulic oil, extreme cold engine oil, fuel conditioner, engine block heater, battery blanket, glow plugs, hydraulic tank heater, and oversized footswitch.

<sup>\*</sup>Except CE rating.
\*\*Certain options or country standards will increase vehicle weight.

## **800 SERIES**

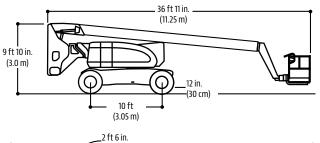
#### ARTICULATING BOOM LIFTS



#### **Dimensions**

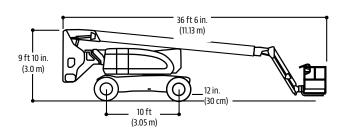
All dimensions are approximate.

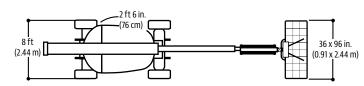
#### 800A



# (3.05 m) 2 ft 6 in. (76 cm) 36 x 96 in. (0.91 x 2.44 m)

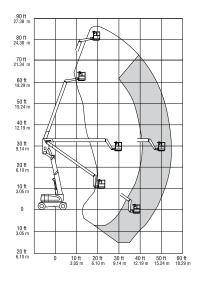
#### 800AJ



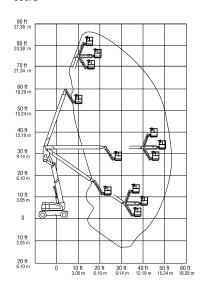


#### **Reach Dimensions**

#### 800A



#### 800AJ



#### The JLG "1 & 5" Warranty

JLG Industries, Inc. backs its products with its exclusive "1 & 5" Warranty. We provide coverage on all products for one (1) full year, and cover all specified major structural components for five (5) years. Due to continuous product improvements, we reserve the right to make specification and/or equipment changes without prior notification. This machine meets or exceeds applicable OSHA Regulations in 29 CFR 1910.67, 29 CFR 1926.453, ANSI A92.5-2006, and CSA Standard CAN3-B354.2-M82, as originally manufactured for intended applications.

Part No.: 3131108 R031412 Printed in USA



#### JLG Industries, Inc.

1 JLG Drive McConnellsburg, PA 17233-9533 Telephone 717-485-5161 Toll-free in US 877-JLG-LIFT Fax 717-485-6417

www.jlg.com

**An Oshkosh Corporation Company**